

PSk2-21 C-SJ8-50

Solar Submersible Pump System for 6" wells

System Overview

 Head
 max. 300 m

 Flow rate
 max. 12 m³/h

Technical Data

Controller PSk2-21

- High efficiency solar pump controller
- Hybrid power (solar / grid / generator) support with LORENTZ SmartSolution
- Inputs for water meter, pressure sensors, digital switches
- Simple configuration with LORENTZ PumpScanner Android™App
- Onboard data logging and system monitoring
- Inbuilt applications for constant pressure, constant flow and daily amount
- Integrated Sun Sensor
- · Active temperature management
- Integrated MPPT (Maximum Power Point Tracking)

 Power
 max. 21 kW

 Input voltage
 max. 850 V

 Optimum Vmp**
 > 575 V

 Motor current
 max. 33 A

 Efficiency
 max. 98 %

 Ambient temp.
 -30...50 °C

 Enclosure class
 IP66

Motor AC DRIVE SUB 6" 15kW

- Highly efficient 3-phase AC motor
- Frequency: 25...58 Hz
- Premium materials, stainless steel: AISI 304
- · No electronics in the motor

 Efficiency
 max. 84 %

 Motor speed
 1.400...3.305 rpm

 Power factor
 0,87

 Insulation class
 F

 Enclosure class
 IP68

 Submersion
 max. 150 m

Pump End PE C-SJ8-50

- Non-return valve
- Premium materials, stainless steel: AISI 304
- Centrifugal pump

Efficiency max. 60 %

Pump Unit PUk2-21 C-SJ8-50 (Motor, Pump End)

Borehole diameter min. 6,0 in Water temperature max. 30 °C****

Standards



2006/42/EC, 2004/108/EC, 2006/95/EC

IEC/EN 61702:1995, IEC/EN 62253 Ed.1

The logos shown reflect the approvals that have been granted for this product family. Products are ordered and supplied with the approvals specific to the market requirements.

**Vmp: MPP-voltage under Standard Test Conditions (STC): 1000 W/m² solar irradiance, 25 °C cell temperature





Siebenstuecken 24, 24558 Henstedt-Ulzburg, Germany, Tel +49 (0)4193 8806-700, www.lorentz.de





^{****}Special solutions available for >30 °C, please consult your distributor

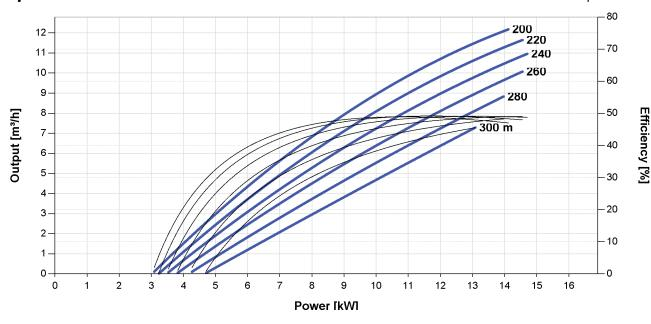


PSk2-21 C-SJ8-50

Solar Submersible Pump System for 6" wells

Pump Chart

Vmp* > 575 V





Dimensions and Weights

Controller

H = 500 mm H1 = 450 mm H2 = 421 mm W1 = 320 mm W2 = 290 mm D = 9,0 mm D1 = 226 mm

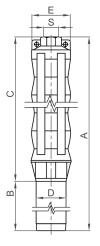






Pump Unit

A = 3.120 mm B = 777 mm C = 2.343 mm D = 144 mm E = 100 mm S = 2 in



	Net weight
Controller	18 kg
Pump Unit	96 kg
Motor	67 kg
Pump End	29 kg

^{*}Vmp: MPP-voltage under Standard Test Conditions (STC): 1000 W/m² solar irradiance, 25 °C cell temperature

BERNT LORENTZ GmbH

Siebenstuecken 24, 24558 Henstedt-Ulzburg, Germany, Tel +49 (0)4193 8806-700, www.lorentz.de



